

Diaphragm Valves

Index

Safety Warning	Inside Front Cover
2-way Diaphragm Valves	1
Pneumatic Actuated Valves	4
DV1 Series-	
How to Order Matrix	7
Disclaimers	Inside Back Cover





bla valves



CRANE Instrumentation & Sampling, Go Regulator PO Box 4866 • Spartanburg, SC 29305-4866 (864) 574-7966 • www.goreg.com

For Your Safety

It is solely the responsibility of the system designer and user to select products suitable for their specific application requirements and to ensure proper installation, operation, and maintenance of these products. When selecting products, the total system design must be considered to ensure safe, trouble-free performance. Material compatibility, product ratings and application details should be considered in the selection. Improper selection or use of products described herein can cause personal injury or property damage.

Contact your authorized GO Regulator sales and service representative for information about additional sizes and special alloys.

SAFETY WARNING:

GO Regulator products are designed for installation only by professional suitably qualified licensed system installers experienced in the applications and environments for which the products are intended. These products are intended for integration into a system. Where these products are to be used with flammable or hazardous media, precautions must be taken by the system designer and installer to ensure the safety of persons and property. Flammable or hazardous media pose risks associated with fire or explosion, as well as burning, poisoning or other injury or death to persons and/ or destruction of property. The system designer and installer must provide for the capture and control of such substances from any vents in the product(s). The system installer must not permit any leakage or uncontrolled escape of hazardous or flammable substances. The system operator must be trained to follow appropriate precautions and must inspect and maintain the system and its components including the product(s) and at regular intervals in accordance with timescales recommended by the supplier to prevent unacceptable wear or failure.

GO_{REGULATOR}, INC.

DV1 Series

2-Way Diaphragm Valves

The DV1 Series Diaphragm Valves are totally free of springs, bellows, packing, o-rings and lubricants in the process wetted area. Metal-to-metal seals to atmosphere ensure that there is no transport of undesirable elements into the flow stream, and no escaping of process material into the atmosphere. Elgiloy[®] diaphragms ensure the utmost in corrosion resistance and extend overall valve life.





Typical Applications	Features & Benefits
Analytical Instrumentation 2-way on/off control	
Petrochemical	Metal-to-metal seals to atmosphere to prevent
Pharmaceutical	leakage
Chemical	Wide variety of materials for virtually all applications
	• No dynamic O-rings, springs, or lubricant in wetted
	flow path to eliminate sample contamination
 Very low internal volume (0.16 cc)* 	
	 Manual ¼-plus turn or pneumatic actuation
	 Pressures from vacuum (50 torr) to 3600 psig (248 bar)**
	• 40µ sintered stainless steel air inlet filter extends
	life of pneumatic actuator
	 * Internal volume in machined passages of the valve body between mounting surface and sealing diaphragm(s). ** Valves cleaned for oxygen service are limited to 3000 psig

(207 bar).

Manual ¹/4-plus Turn Valves



Technical Data	
BODY	316L stainless steel, MONEL [®] and HASTELLOY [®] C-276
SEATS	PCTFE and PEEK™
DIAPHRAGMS	Elgiloy [®] AMS 5876
ORIFICE SIZE	0.110" (2.8 mm)
FLOW CAPACITY	0.17 Cv
VALVE INTERNAL VOLUME*	0.16 cc
LEAKAGE	1×10^{-9} cc/sec helium (inboard)

* Internal volume in machined passages of the valve body between mounting surface and sealing diaphragm(s).

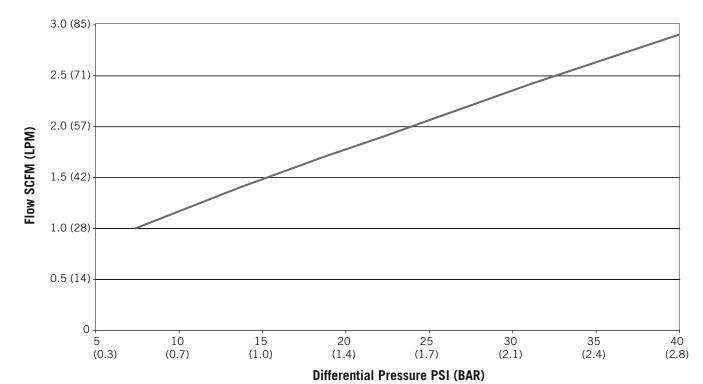
Operating Pressures

OPERATING PRESSURE*	Vacuum (50 torr) to 3600 psig (248 bar)
PROOF PRESSURE	7200 psig
BURST PRESSURE	14,400 psig (497 barg)

* Valves cleaned for oxygen service are limited to 3000 psig (207 bar).

Operating Temperatures

SEAT MATERIAL	1/4-PLUS TURN TEMPERATURE
PCTFE	-40° F to +212° F (-40° C to +100° C)
PEEK™	-40° F to +400° F (-40° C to +204 ° C)



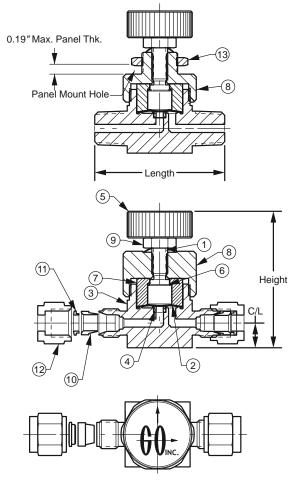
Pressure vs. Flow Curve

Materials of Construction

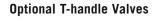
#	PART	MATERIALS
1	Stem	17-4PH stainless steel, condition H900
2	Diaphragm*	Elgiloy®AMS 5876
3	Body*	316L stainless steel, MONEL [®] , HASTELLOY [®] C-276
4	Seat*	PCTFE, PEEK™
5	Handle	316 stainless steel
6	Thrust plug	Brass
7	Diaphragm retainer	316 stainless steel
8	Bonnet	316L stainless steel, MONEL [®] , HASTELLOY [®] C-276
9	Handle nut	18-8 stainless steel
10	Front ferrule*	316L stainless steel, MONEL [®] , HASTELLOY [®] C-276
11	Rear ferrule	316L stainless steel, MONEL [®] , HASTELLOY [®] C-276
12	Nut	316L stainless steel, MONEL [®] , HASTELLOY [®] C-276
13	Panel-mount nut	316L stainless steel, MONEL [®] , HASTELLOY [®] C-276

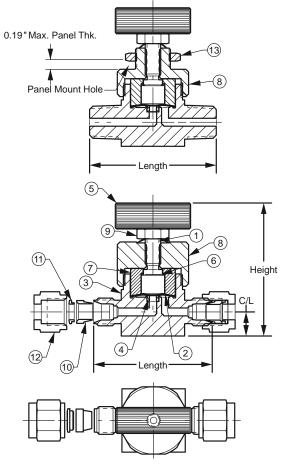
*Wetted components





Top view





Top view

Dimensions

Manual ¹/₄-plus Turn Valves

END CONNECTION	LENGTH	HEIGHT	HANDLE RADIUS	C/L CENTER LINE	PANEL MOUNT HOLE	PANEL MOUNT THICK
1/4" MNPT	2.00″	2.44″	0.90″	0.38″	0.57″	0.19″
1/4" FNPT	2.00″	2.44″	0.90″	0.38″	0.57″	0.19″
‰″ GYROLOK [®]	1.71″	2.44″	0.90″	0.38″	0.57″	0.19″
1/4" GYROLOK®	1.87″	2.44″	0.90″	0.38″	0.57″	0.19″
1/4" NPT extended	3.15″	2.44″	0.90″	0.38″	0.57″	0.19″
6mm GYROLOK [®]	47.5mm	61.98mm	22.86mm	9.65mm	14.48mm	4.83mm
8mm GYROLOK®	47.5mm	61.98mm	22.86mm	9.65mm	14.48mm	4.83mm

Pneumatic Actuated Valves



Technical Data			
BODY	316L stainless steel, MONEL [®] and HASTELLOY [®] C-276		
SEATS	PCTFE, PEEK™		
DIAPHRAGMS	Elgiloy®AMS 5876		
ORIFICE SIZE	0.110″ (2.8 mm)		
FLOW CAPACITY	0.17 Cv		
VALVE INTERNAL VOLUME*	0.16 cc		
LEAKAGE	1×10^{-9} cc/sec helium (inboard)		

* Internal volume in machined passages of the valve body between mounting surface and sealing diaphragm(s).

Operating Pressures Ratings

	SMALL DIAMETER	MEDIUM DIAMETER	LARGE DIAMETER
VALVE WORKING PRESSURE*	Vacuum (50 torr) to	Vacuum (50 torr) to	Vacuum (50 torr) to
	500 psig	800 psig	3600 psig
VALVE PROOF PRESSURE	1000 psig	1600 psig	7200 psig
VALVE BURST PRESSURE	2000 psig	3600 psig	14,400 psig

* Valves cleaned for oxygen service are limited to 3000 psig (207 bar).

Operating Temperatures

SEAT MATERIAL	14-PLUS TURN TEMPERATURE
PCTFE	-40° F to +212° F (-40° C to +100° C)
PEEK™	-40° F to +400° F (-40° C to +204 ° C)

Air Actuation Pressure Requirements

psig nominal

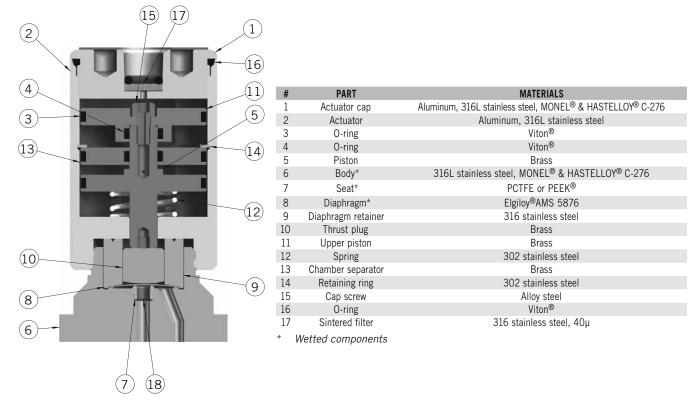
PRESSURE	SMALL DIAMETER	MEDIUM DIAMETER	LARGE DIAMETER
Valve Operating Pressure	Vacuum (50 torr) to 500 psig (Inlet)	Vacuum (50 torr) to 800 psig (Inlet)	Vacuum (50 torr) to 3600 psig (Inlet)
		40 psig (3 bar)	
	40 psig (3 bar)	(0-250 psig process pressure)	
Actuation Pressure	(0–250 psig process pressure)	40 psig (3 bar)	50 psig
Normally Closed	40 psig (3 bar)	(251–500 psig process pressure)	(0-3600 psig process pressure)
	(251–500 psig process pressure)	40 psig (3 bar) (501–800 psig process pressure)	
Actuation Pressure Normally Open	40 psig (3 bar) (500 psig process pressure)	40 psig (3 bar) (800 psig process pressure)	N/A

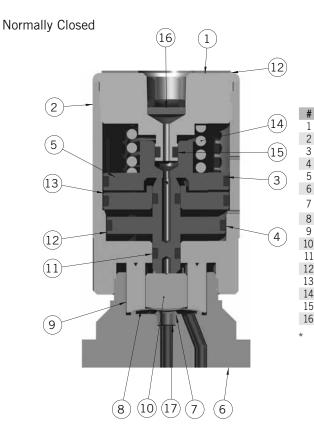
Note: Actuation/Pressure Curves available on the web at www.goreg.com

Dimensions & Materials of Construction

Dimensions are in inches (millimeters) for reference only and are subject to change.

Normally Open





ŧ	PART	MATERIALS
L	Actuator cap	Aluminum, 316L stainless steel, MONEL [®] & HASTELLOY [®] C-276
2	Actuator	Aluminum, 316L stainless steel
3	O-rings	Viton®
ļ	O-rings	Viton®
5	Upper piston	Brass
5	Body*	316L stainless steel, MONEL [®] & HASTELLOY [®] C-276
7	Seat*	PCTFE (formerly KeI-F [®]) or PEEK™
3	Diaphragm*	Elgiloy [®] AMS 5876
)	Diaphragm retainer	316 stainless steel
0	Thrust plug	Brass
1	O-ring	Viton®
2	Lower piston	Brass
3	Chamber separator	Brass
4	Spring	302 stainless steel
5	O-ring	Viton®
6	Sintered filter	316 stainless steel, 40µ

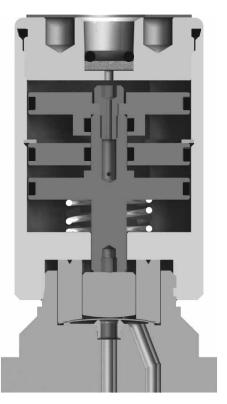
Wetted components

Dimensions

Pneumatic Small Diameter Actuator

END CONNECTION	LENGTH	HEIGHT	ACTUATOR DIAMETER	C/L CENTER LINE
1/4" MNPT	2.00" (5.1 cm)	2.75" (7.0 cm)	1.31" (3.3 cm)	0.38" (1.0 cm)
1/4" FNPT	2.00" (5.1 cm)	2.75" (7.0 cm)	1.31" (3.3 cm)	0.38" (1.0 cm)
[™] GYROLOK [®]	1.71" (4.3 cm)	2.75" (7.0 cm)	1.31" (3.3 cm)	0.38" (1.0 cm)
1/4" GYROLOK®	1.87" (4.8 cm)	2.75" (7.0 cm)	1.31" (3.3 cm)	0.38" (1.0 cm)
1/4" NPT extended	3.15" (8.0 cm)	2.75" (7.0 cm)	1.31" (3.3 cm)	0.38" (1.0 cm)
6mm GYROLOK®	47.5mm	69.85mm	33.27mm	9.65mm
8mm GYROLOK®	47.5mm	69.85mm	33.27mm	9.65mm

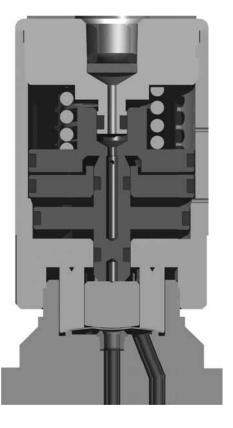
Normally Open



Pneumatic Medium Diameter Actuator

END CONNECTION	LENGTH	HEIGHT	ACTUATOR DIAMETER	C/L CENTER LINE
1/4" MNPT	2.00" (5.1 cm)	2.75" (7.0 cm)	1.56" (4.0 cm)	0.38" (1.0 cm)
1/4" FNPT	2.00" (5.1 cm)	2.75" (7.0 cm)	1.56" (4.0 cm)	0.38" (1.0 cm)
₩″ GYROLOK [®]	1.71" (4.3 cm)	2.75" (7.0 cm)	1.56" (4.0 cm)	0.38" (1.0 cm)
1/4" GYROLOK®	1.87" (4.8 cm)	2.75" (7.0 cm)	1.56" (4.0 cm)	0.38" (1.0 cm)
1/4" NPT extended	3.15" (8.0 cm)	2.75" (7.0 cm)	1.56" (4.0 cm)	0.38" (1.0 cm)
6mm GYROLOK®	47.5mm	69.85mm	39.62mm	9.65mm
8mm GYROLOK®	47.5mm	69.85mm	39.62mm	9.65mm

Normally Closed

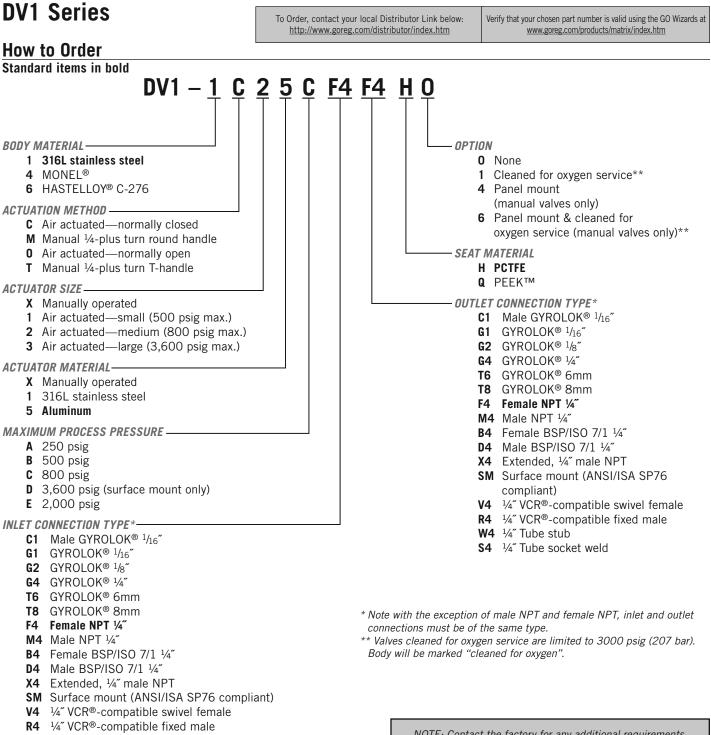


Pneumatic Large Diameter Actuator

END CONNECTION	LENGTH	HEIGHT	ACTUATOR DIAMETER	C/L CENTER LINE
1/4" MNPT	2.00" (5.1 cm)	3.25" (8.3 cm)	2.36" (6.0 cm)	0.38" (1.0 cm)
1/4" FNPT	2.00" (5.1 cm)	3.25" (8.3 cm)	2.36" (6.0 cm)	0.38" (1.0 cm)
″ GYROLOK [®]	1.71" (4.3 cm)	3.25" (8.3 cm)	2.36" (6.0 cm)	0.38" (1.0 cm)
1/4" GYROLOK®	1.87" (4.8 cm)	3.25" (8.3 cm)	2.36" (6.0 cm)	0.38" (1.0 cm)
1/4" NPT extended	3.15" (8.0 cm)	3.25" (8.3 cm)	2.36" (6.0 cm)	0.38" (1.0 cm)
6mm GYROLOK®	47.5mm	82.55mm	59.94mm	9.65mm
8mm GYROLOK®	47.5mm	82.55mm	59.94mm	9.65mm

GOREGULATOR, INC.

6



- W4 1/4" Tube stub
- **S4** ¹/₄" Tube socket weld

NOTE: Contact the factory for any additional requirements.

GYROLOK[®] is a registered trademark of HOKE[®]. Viton[®] is a registered trademark of DuPont Dow Elastomers. MONEL[®] is a registered trademark of Special Metals Corporation. HASTELLOY[®] is a registered trademark of Haynes International, Inc. Elgiloy[®] is a registered trademark of Elgiloy Specialty Metals. PEEK[™] is a trademark of Victrex PLC.

www.hoke.com www.dupontelastomers.com www.specialmetals.com www.haynesintl.com www.elgiloy.com www.victrex.com



Notes	

GO_{REGULATOR}, INC.

The Small Bore Instrumentation Specialists



We specialize in small bore instrumentation products up to 2" that deliver benchmark performance quality & safety; provide the broadest array of superior alloy offerings in the market; decades of proven success in a wide range of industries; a roster of "who's who" customers & projects globally; original "Best Solution" engineering & designs; and are focused on continuous improvement in all aspects of our business.

Proudly Distributed By:



CRANE INSTRUMENTATION & SAMPLING Inc. 405 Centura Ct. Spartanburg, SC 29305, USA

Tel: 1-864-574-7966 PO Box 4866, Spartanburg, SC 29305-4866 USA Crane Co., and its subsidiaries cannot accept responsibility for possible errors in catalogues, brochures, other printed materials, and website information. Crane Co. reserves the right to alter its products without notice, including products already on order provided that such alteration can be made without changes being necessary in specifications already agreed. All trademarks in this material are the property of the Crane Co. or its subsidiaries. The Crane and Crane brands logotype (CENTER LINE*, COMPAC-NOZ*, CRANE*, DEPA* & ELRO*, DOPAK*, DUO-CHEK*, FLOWSEAL*, GVROLOK*, GO REGULATOR*, HOKE*, JENKINS*, KROMBACH*, NOZ-CHEK*, PACIFIC VALVES*, RESISTOFLEX*, REVO*, SAUNDERS*, STOCKHAM*, TEXAS SAMPLING*, TRIANGLE*, UNI-CHEK*, VALVES*, WTA*, and XOMOX*) are registered trademarks of Crane Co. All rights reserved.